



The Richmond Deluxe with Quad Oven Giving you 4 independent ovens in the one range cooker
















White: BRD1100IWH | Black: BRD1100IB | Cream: BRD1100ICR





Huge 224L Capacity

Maximum capacity, endless results. Creating as much space as possible. Our combined 224L capacity ovens give you the versatility of cooking the largest roast and baking desserts for the masses, all at once.



Oven 1: 41L Compact Oven with Grill Perfect for efficiently cooking small meals, the compact oven combines a conventional oven with a multi-function grill.

Features & Benefits



Oven 2: 71L Multi-function Oven for Perfect Results With 13 settings to choose from including Fan and Conventional options, Pizza function, Grill settings and more; you can perfectly cook anything from pavlova to pastizzi with ease.



Oven 3: 71L Equiflow[™] Oven Features 5 essential settings: Equiflow™ Fan Forced Cooking, Slow Cook, Keep Warm, Bread Proving and Light.



Oven 4: 41L Slow Cook Oven

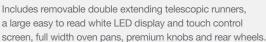
A dedicated Slow Cook Oven perfect for using your favourite cast iron dish to cook tender and tasty slow cooked meals. Also ideal to use as a plate warmer.



Induction Cooktop

5 zone induction hotplate with EuroKera glass and a digital display. Touch slide controls and 10 power levels including boost. Induction features include Timer, Child Safety Lock, Pan Detection, Overheat Pan Detection, Individual Residual Heat Indicators and preset functions.

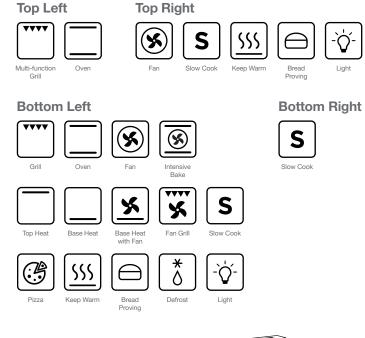









Functions



Light



COOKTOP	
No. of elements	5
Fuel	Electric
INDUCTION COOKTOP	
Element 1 (kW)	Medium (1.6 - 3.0 Boost)
Element 2 (kW)	Medium (1.6 - 3.0 Boost)
Element 3 (kW)	Large (2.3 - 3.7 Boost)
Element 4 (kW)	Small (1.1 - 2.2 Boost)
Element 5 (kW)	Medium (1.4 - 3.0 Boost)
Central on/off key	Yes
Individual residual heat indicators	Yes
CAVITY 1	
Position	Top left
Function	Conventional oven and grill
ELECTRIC OVEN / GRILL	
Variable rate dual circuit electric grill	Yes
Conventional electric oven	Yes
CAVITY 1 FEATURES	
Oven capacity (litres)	41 (Gross) / 35 (Net)
Internal dimensions (mm)	470 (w) x 180 (h) x 430 (d)
Power (kW)	Oven (1.4) & Grill (1.7 / 2.7)
No. of shelves	1
No. of shelf positions	2
Full width oven pans with reversible trivet	1
Door opening	Drop-down
CAVITY 2	
Position	Bottom left
Function	Multi-function oven
ELECTRIC OVEN	
Variable rate electric grill	Yes
Conventional electric oven	Yes
Fanned electric oven	Yes
Defrost	Yes
Intensive bake (top, bottom & fan)	Yes
Top heat only	Yes
Base heat only	Yes
Base heat with fan	Yes
Grill with fan	Yes
Slow cook	Yes
Pizza	Yes
Keep warm	Yes
Bread proving	Yes

	CAVITY 2 FEATURES	
	Oven capacity (litres)	71 (Gross) / 60 (Net)
	Internal dimensions (mm)	470 (w) x 325 (h) 395 (d)
	Power (kW)	Oven (3.1) & Grill (1.7 / 2.7)
	No. of shelves	2
	No. of shelf positions	6
	Full width oven pans with reversible trivet	1
	Telescopic shelves	1 double extending, removable
	Oven light	Yes
	Programmable timer	Yes
	Door opening	Side opening
	CAVITY 3	
	Position	Top right
ill	Function	Fan forced oven
	ELECTRIC OVEN	
	Fanned electric oven	Yes
	Slow cook	Yes
	Keep warm	Yes
	Bread proving	Yes
	CAVITY 3 FEATURES	
)	Oven capacity (litres)	71 (Gross) / 60 (Net)
	Internal dimensions (mm)	470 (w) x 350 (h) 395 (d)
	Power (kW)	2.0
	No. of shelves	2
	No. of shelf positions	6
	Oven Light	Yes
	Door opening	Side opening
	CAVITY 4	
	Position	Bottom right
	Function	Slow cook oven
	Fuel	Electric
	CAVITY 4 FEATURES	
	Oven capacity (litres)	41 (Gross) / 41 (Net)
	Internal dimensions (mm)	470 (w) x 200 (h) 430 (d)
	Power (kW)	0.17
	Door opening	Drop-down
	TIMER	
	Minute minder	Yes
	Key lock feature	Yes
	INSTALLATION	
	Minimum gap required to fit appliance (mm)	1116 (10mm clearance each side)
	Power supply	240V/415V single phase / 3 phase
	Total electrical power load (kW)	15.525
	Current rating (A)	40*
	DIMENSIONS (PRODUCT)	
	Height x Width x Depth (mm)	900 - 930 x 1096 x 600

*The amperage noted is the assessed maximum demand as per Table C5 Maximum Demand - Domestic Cooking Appliances. This appliance needs to be installed by a licensed electrician who can assess the requirements of the appliance and provide installation advice applicable to the environment for which the appliance shall be installed in.

If this appliance is installed near vinyl wrapped surfaces, we strongly recommend using an installation kit available from the vinyl-wrap supplier. Belling cannot accept any responsibility for damage caused due to installation into cabinets with low temperature tolerances.

Additional accessories available - please see belling.com.au for more information

RICHMOND DELUXE BRD11001